

Republic of Indonesia The Coordinating Ministry for Economic Affairs The National Council for Special Economic Zone

INDONESIA SPECIAL ECONOMIC ZONES

ACI Webinar on "Special Economic Zone in Indonesia: Progress and Challenge During Pandemic"

23 June 2021





NATIONAL ECONOMIC RECOVERY PROGRAM

		Institution	2020	2021
Economy		World Bank (Jan 2021)	-2,2	4,4
Outlook of Indonesia		OECD (Des 2020)	-2,4	4,0
		ADB (Sept 2020)	-1,0	5,3
2020 – 2021		IMF (Jan 2021)	-1,9	4,8

The Indonesian economy is projected to recover gradually in 2021 in the range of 4.5 – 5.5% supported by an increase in household consumption, investment, government spending, and exports. However, uncertainty remains high.

World Bank recommendations (Dec 2020) to accelerate Indonesia's economic recovery:

- Prioritizing public health by increasing 3T and implementing safe and approved Covid-19 vaccinations.
- Monitor and continue assistance for households and companies affected by Covid-19, especially the bottom 40% of the community.
- Fiscal reform to increase fiscal space and help finance crisis response.
- Structural reforms to increase the potential for economic growth.

Source: World Bank, 2020. Indonesia Economic Prospects: Towards a Secure and Fast Recovery.

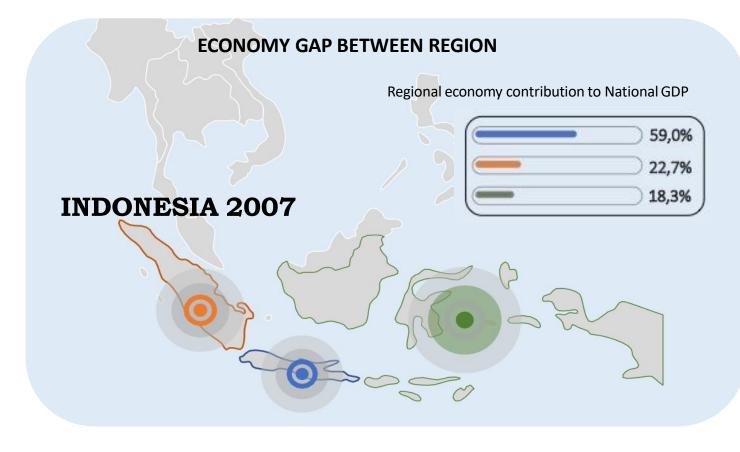
KEY FACTORS OF ECONOMIC GROWTH 2021



INDONESIA SPECIAL ECONOMIC ZONES

Background of SEZ Development

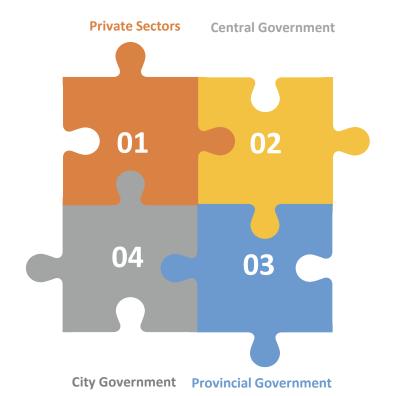
Economic growth of Indonesia have been highly centered around Java island with 59% contribution to national GDP. In order to narrowing economic gap amongst regions, Indonesia require vast infrastructure development as well as the development of **new economic growth poles**.



The basic concept of Indonesia SEZs is the preparation of areas which have accessibility to the global market or the main resources (access to the sea port and or airport)

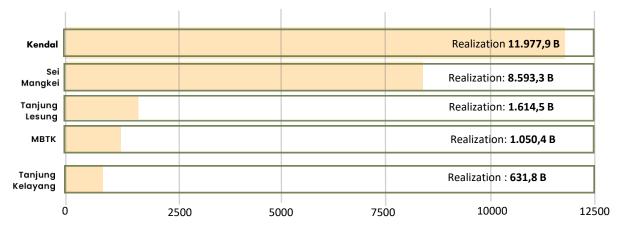
Different Roles in SEZ Development

There is the division of roles and responsibilities between central gover nment, local government and private sectors in developing SEZ



INDONESIA SPECIAL ECONOMIC ZONES

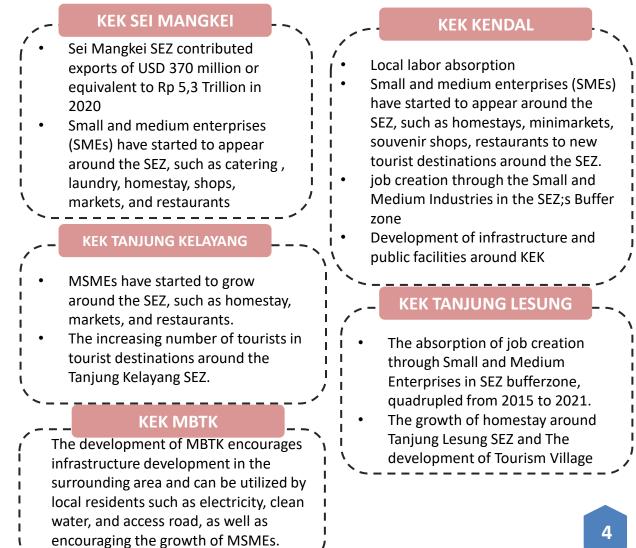
Investment Realization Performance until May 2021 (IDR)



Commonly SEZs Multiplier Effect

- 1. Job creation
- 2. MSMEs growth
- 3. Improvement on people skill
- 4. Development of infrastructure and public facilities around KEK

5 SEZs Multiplier Effect



18 SPECIAL ECONOMIC ZONES

1. Arun Lhokseumawe

North Aceh & Lhokseumawe, Aceh

(Government Regulation No. 05/2017 -February 2017)

ALL

Operating in December 2018

- Primary Activities:
- Energy Industry
- Petrochemical and other chemical Industry
- Palm Oil Industry
- Logging Industry
- Logistic
- 2. Sei Mangkei SEZ
- Simalungun, North Sumatera (Government Regulation No. 29/2012
- February 2012) **Operating in January 2015** Primary Activities: - Palm oil Industry - Rubber Industry
- Tourism
- Logistic

3. Batam Aero Technic SEZ

Batam, Riau Islands (Government Regulation No. 67/2021 June 2021) Primary Activities: - MRO Industry (Maintenance, Repair, Overhaul)

4. Nongsa SEZ

Batam, Kepulauan Riau (Government Regulation No. 68/2021 -June 2021) Primary Activities: - IT-digital - Tourism

*P

5. Galang Batang SEZ 🛛 📇

Bintan, Riau Islands (Government Regulation No. 42/2017 -October 2017) Operating in December 2018 Primary Activities: - Bauxite Industry - Logistic

6. Tanjung Api-Api SEZ

Banyuasin, South Sumatera (Government Regulation No. 51/2014 - June 2014) Primary Activities: - Palm Oil Industry - Rubber Industry - Petrochemical Industry - Logistic

12. Mandalika SEZ 🏻 🌋

*P

11. Singhasari SEZ

Malang, East Java

Primary Activities:

- Digital Technology

- Tourism

(Government Regulation No.

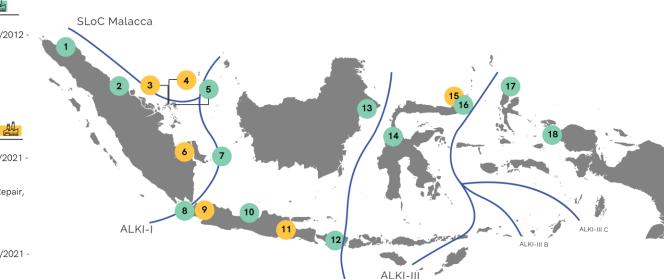
68/2019 - September 2019)

Central Lombok, NTB (Government Regulation No. 52/2014 - June 2014) Operating in October 2017 Primary Activities: Tourism

13. MBTK SEZ

East Kutai, East Kalimantan (Government Regulation No. 85/2014 - October 2014) Operating in April 2019 Primary Activities: - Palm Oil Industry - Energy Industry - Logistic

ALL



ALKI-II

*P

7. Tanjung Kelayang SEZ

Belitung, Bangka Belitung

Operating in March 2019

Primary Activities:

March 2016)

Tourism

(Government Regulation No. 06/2016 -

8. Tanjung Lesung SEZ

Pandeglang, Banten (Government Regulation No. 26/2012 - February 2012) Operating in February 2015 Primary Activities: Tourism

9. Lido SEZ

*P

Bogor, West Java (Government Regulation No. 69/2021 - June 2021) Primary Activities: - Tourism - Creative Industry P*

15. Likupang SEZ

*P

AL

14. Palu SEZ

Palu, Central Sulawesi

(Government Regulation

No. 31/2014 - May 2014)

Operating in September

Primary Activities:

- Logistic

- Base Metal Industry

North Minahasa, North Sulawesi (Government Regulation No. 84/2019 - December 2019) Primary Activities: Tourism

16. Bitung SEZ

Bitung, North Sulawesi (Government Regulation No. 32/2014 -May 2014) Operating in April 2019 Primary Activities: - Coconut Processing Industry - Fishery Industry - Logistic

17. Morotai SEZ

Morotai Islands, North Maluku (Government Regulation No. 50/2014 -June 2014) Operating in April 2019

operating in April 20

- Primary Activities:
- Fishery Industry

- Tourism - Logistic

18. Sorong SEZ

Sorong, West Papua (Government Regulation No. 31/2016 - August 2016) Operating in October 2019 Primary Activities: - Nickel Smelter Industry - Palm Oil Industry - Forestery (Sago) Industry - Logistic

ALL

10. Kendal SEZ

Kendal, Central Java (Government Regulation No. 85/2019 - December 2019) Operating in May 2021 Primary Activities: - Textiles and Clothing Industry - Furniture and Toy Industry - Food and Beverage Industry - Automotive Industry - Electronic Industry - Logistic

SEZ DEVELOPMENT STRATEGY IN 2020-2025

