



Online Application Portal (OAP) Guide for SFPS

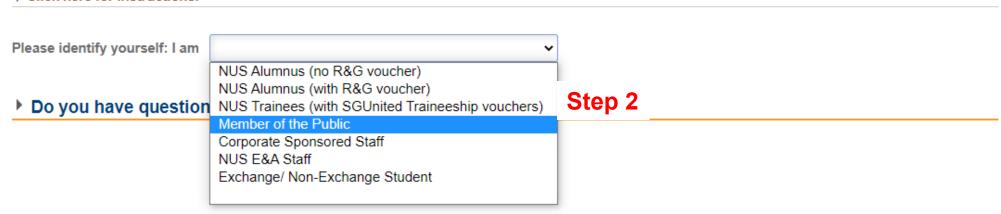
- 1. Go to: https://myapplications.nus.edu.sg/.
- 2. Select Member of the Public.



Welcome to NUS Online Application Portal!

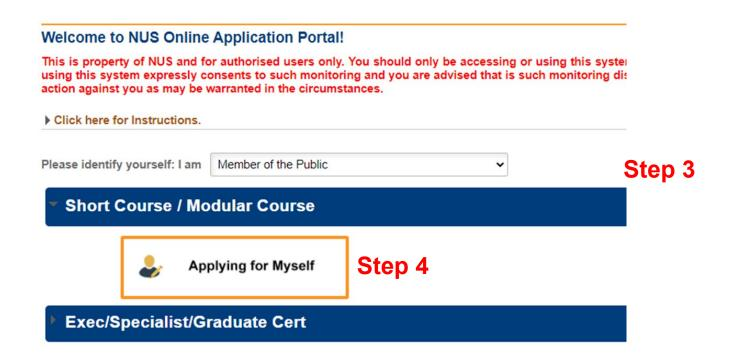
This is property of NUS and for authorised users only. You should only be accessing or using this system if you have a legitimate need to do so. Users using this system expressly consents to such monitoring and you are advised that is such monitoring discloses to us activity that we consider to criminaction against you as may be warranted in the circumstances.

Click here for Instructions.





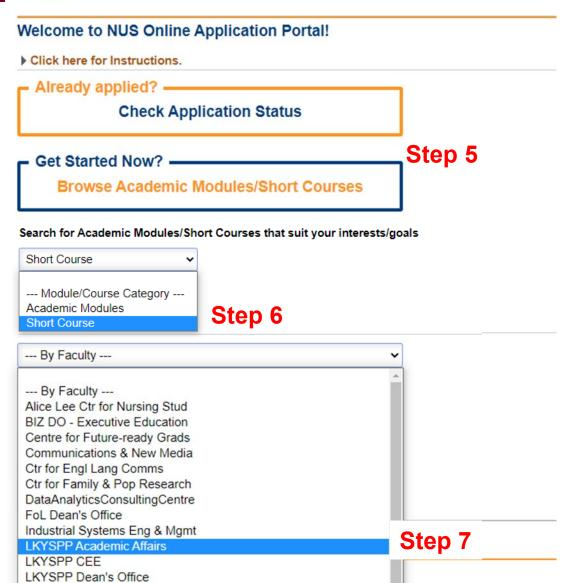
- 3. Click on the Short Course/Modular Course tab to expand the option.
- 4. Click Applying for myself.





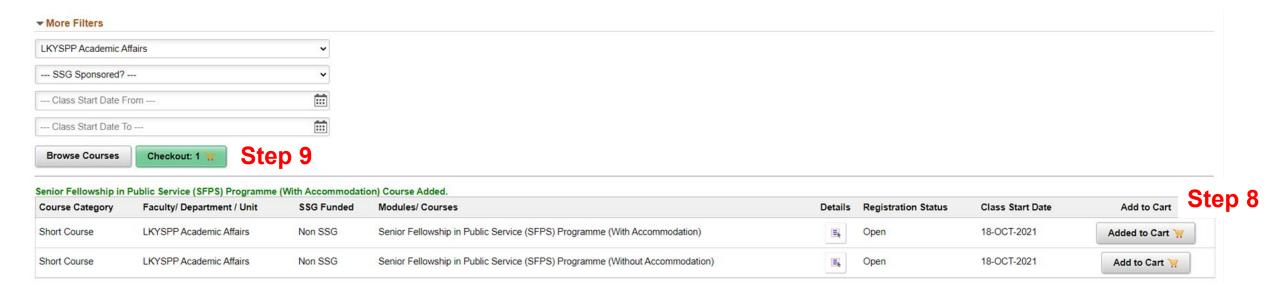


Online Application Portal



- Click on Browse Academic Modules/Short Courses to expand search bars.
- 6. Select **Short Course** from the drop down list.
- 7. Expand the By Faculty filter and select LKYSPP Academic Affairs.

- 8. Select the relevant programme and click Add to Cart.
- 9. Click Checkout.



- 10. You will be directed to the Login Page. If this is your first time using NUS OAP, click on **Don't** have Portal User Account? Please register.
- 11. Fill in the required fields and follow the instructions to register for an account.





Step 11

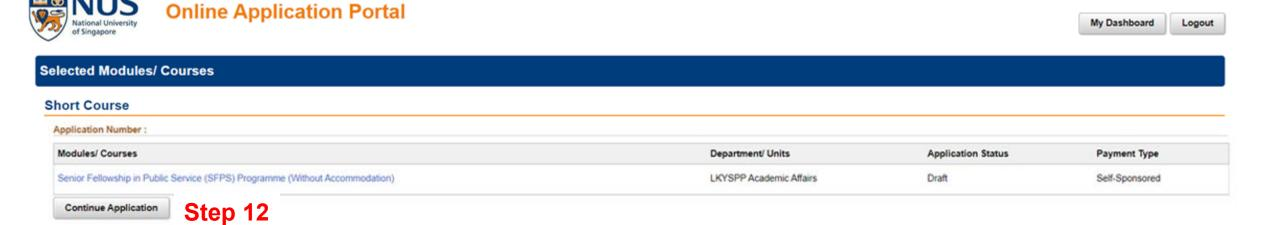
Online Application Portal

▶ This is property of NUS and for authorised users only

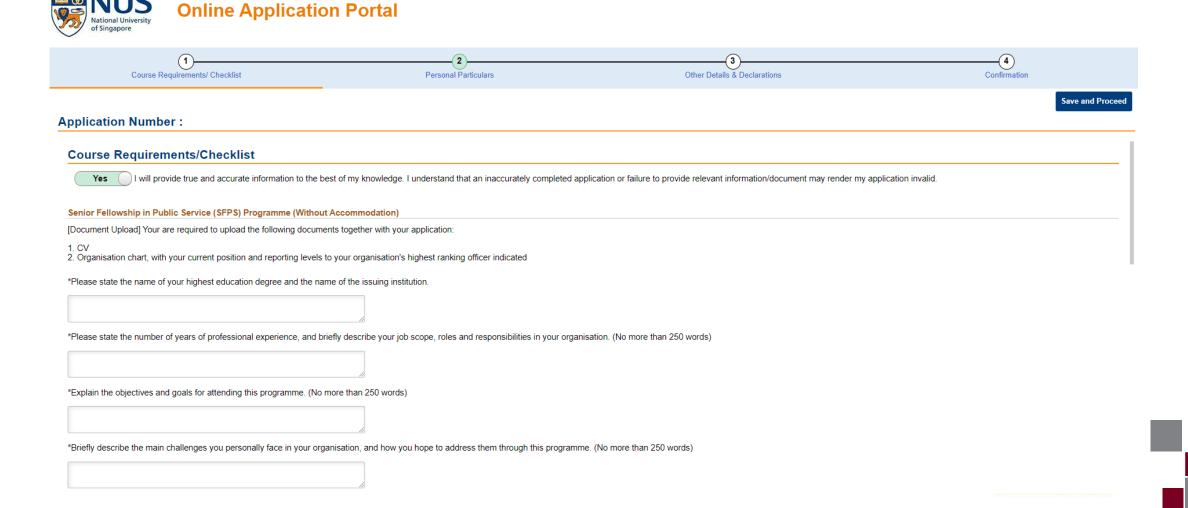
s critical that you provide accurate information w or Account as it will be used for verification aga ords.	
Already have a User Account? Login here	е
Email ID	
Confirm Email ID	
Select Residency Status	~
Select NID Type	~
*Last 4 characters of your National ID (NRIC/FIN/P	asspor
Date of Birth (DD/MM/YYYY)	
First Name	
Last Name	
Official Name (as reflected in your NRIC/FIN/Passp	ort)
NUS Email ID (if any)	0
Login Password	0
Password confirm	
Register New User Account	
LOGIN	



12. Upon login, you will arrive at the landing page as seen below. Click on **Continue Application** to start your application.

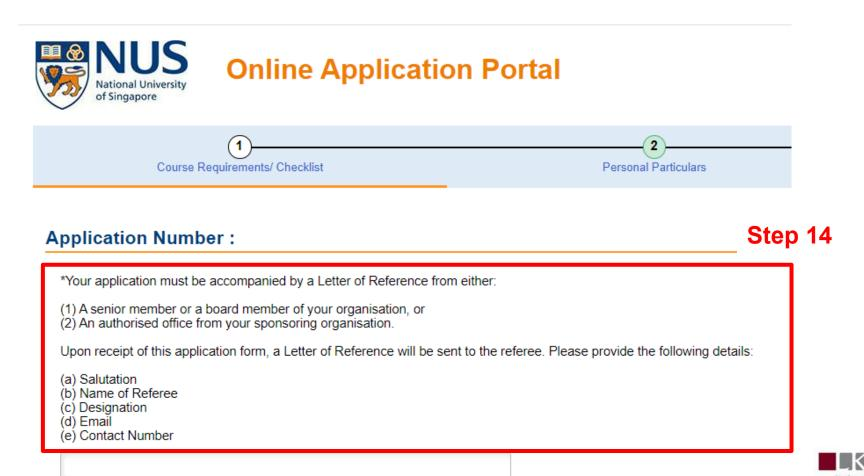


13. Please note that all fields marked with * are mandatory. You are required to complete all mandatory fields before you can proceed to the next page of the application.



[Important]


14. The Letter of Reference is an important document required for the review of your application. Please ensure that the information of the referee provided is accurate.

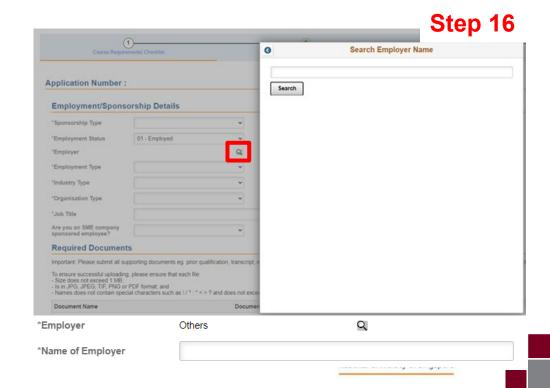


15. If you are sponsored by an organisation, please select Company-Sponsored under the Sponsorship Type. For all others, please select Self-Sponsored.

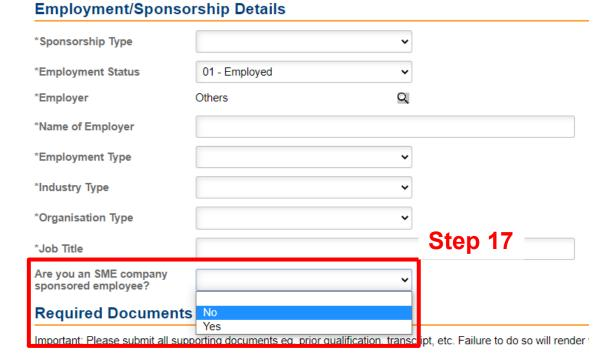
16. Click on the search icon on the Employer field and enter your organisation name. Enter and select Others if you are unable to find your organisation.

A new field, Name of Employer, will now appear. Enter your organisation here.





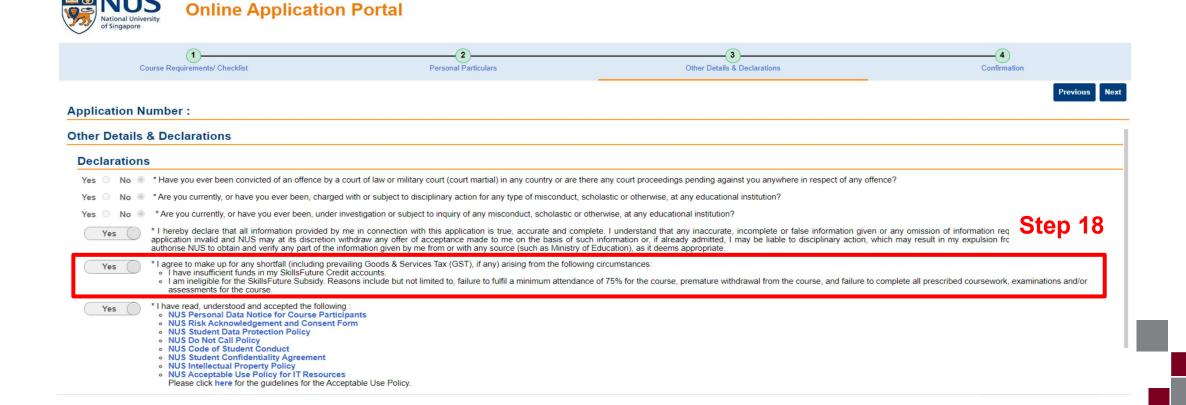
17. The last field under the Employment/Sponsorship Details tab is not applicable to the programme. Please select **No** under the drop down list.



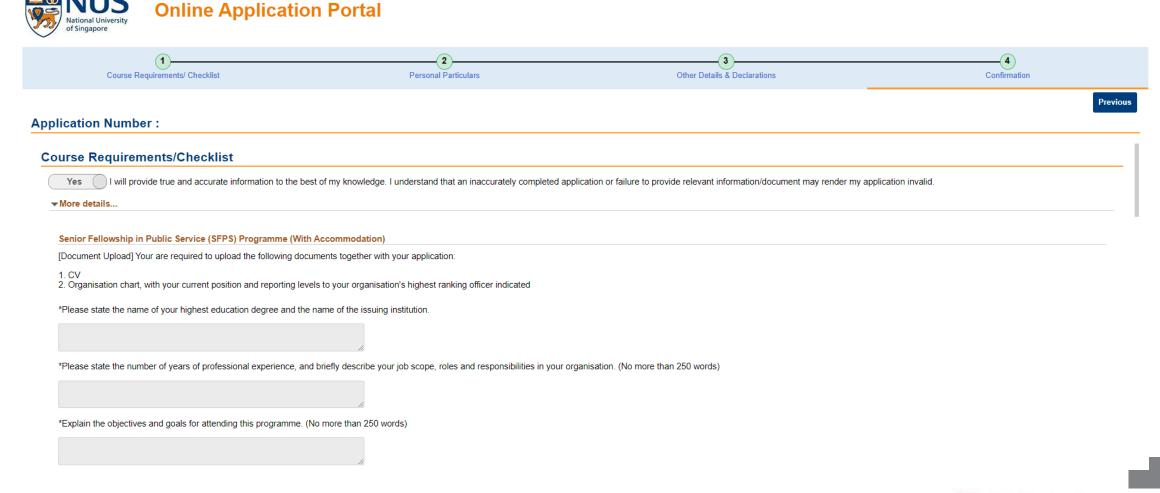
18. Under the Declaration tab on the application, please select **Yes** for the highlighted clause below.

For local applicants: The SFPS programme is not a SSG funded programme. SkillsFuture credits cannot be used.

For overseas applicants: This clause is not applicable.



19. Please check and confirm that the information provided is accurate before you submit your application.



Pointers to note

- Application for the programme is on a rolling, space-available basis. Early
 application is strongly encouraged to increase the chances of acceptance.
- Applicants in later rounds may have a higher likelihood of being deferred or waitlisted.
- Please take note of the following dates:

Round	Application Deadline
1	4 April 2022
2	30 May 2022
3	1 August 2022

Should you have any enquiries, please contact:

Email: lkysfps@nus.edu.sg Tel: +65 6516 1401